

### **WEEKEND RETREAT**

05/10/19 - 05/11/19

CONNECT - LEARN - EN

**ENJOY - RELAX** 

### **WHO**

- Colleagues and Industry Partners
- Bring a Friend, Enjoy the Resort

Infinity Drain
Linear Drain System
Raffle valued at \$1200

### **WHAT**

- Spark your Creativity, Hone your Skills.
- Dine with Friends.
- See New Design Industry Products
- CEU Workshops (4) from Industry Partners,
   National and Local Speakers.

### **WHERE**

Suquamish Clearwater Casino Resort
 On the shores of beautiful Agate Pass.

WHEN 05/10/19 - 05/11/19 (24 hours of fun) (Friday 5-8:30pm, Saturday 7:30am-4pm) Check in from 4:00pm Friday

Register Now! www.nkbaolyws.org

Questions? Contact Nancy Finneson@ 253.973.8442


Note: Resort group lodging on hold through 04.25.19. Book directly 866.609.8700, use NKBA group #15821 for best rates.

First 30 to Register are Entered to Win \$100



















# WEEKEND RETREAT MAY 10<sup>h</sup> - MAY 11<sup>th</sup>

CONNECT - LEARN - ENJOY - RELAX

### (4) W O R K S H O P S (.1 CEU/ea)

- + Tech Meets My Parents
  Paula Kennedy, CKBD, CAPS, CLIPP, CACC Timeless Kitchen Design
- + What Is Net Profit And How Do I Make It Roseanne Freitas - BBB, Hawaii & Archipelago Hawaii
- + Universal Design for Independent Living (The Role of Color)
  Kahley Moran Designer Account Executive at Sherwin-Williams
- + Linear Drain Systems: Design, Installation & Application
  Heidi Behrens-Benedict, ASID LMI Architectural Resources, Pacific NM A&D Acct Manager

### **Continue for:**

- ✓ Daily Agenda
- ✓ Workshop Details
- ✓ Speaker Information
- ✓ Sponsor Info
- ✓ Resort info Note: Resort group rooms on hold through 04.25.19.
   Book directly 800.609.8700, use NKBA group #15821 for best rates.

JOIN US!



### **WEEKEND RETREAT 2019**

Fri/May 10<sup>th</sup> - Sat/May 11<sup>th</sup>

Infinity Drain

AGENDA

05/10/19, Friday

4:00 - 5:00 pm Check-in

5:00 - 6:00 pm Network, Meet and Greet

Product/Vendor Showcase

6:00 - 7:15 pm Dinner

7:15 - 8:30 pm <u>#1 CEU Workshop</u>

**Tech Meets My Parents** 

Paula Kennedy, CMKBD, CAPS, CACC, CLIPP

Timeless Kitchen Design & Ignite Creativity

8:30 pm – .... Relax & Enjoy

<u>05/11/19, Saturday</u>

7:30 - 8:30 am Buffet breakfast

Product/Vendor Showcase

8:30 - 10:00 am **#2 CEU Workshop** 

What is Net Profit and How Do I Make It

Rosann Freitas, BBB of Pacific NW & Archipelago, Hawaii

Kailua, Hawaii – NKBA Aloha Chapter

10:00 - 10:30 am Break & Product/Vendor Showcase

10:30 -12:00 **#3 CEU Workshop** 

Universal Design for Independent Living (The Role of Color)

Kahley Moran, Designer Acct Executive at Sherwin-Williams

12:00 - 12:30 pm Break & Product/Vendor Showcase

12:30 - 1:30 pm Lunch

1:30 - 2:00 pm Break & Product/Vendor Showcase

2:00 - 3:30 pm #4 CEU Workshop

Linear Drain Systems: Design, Installation & Application

Heidi Behrens-Benedict, ASID

LMI Architectural Resources, Pacific NW A&D Acct Mar

3:30 - 4:00 pm Wrap-up & Product/Vendor Showcase











### WORKSHOP #1 0.1 CEU

## Tech Meets My Parents Smart kitchens & baths aid independent living

- Get up to speed on the research, consumer habits and needs
- Understand what demographic is affected, and who and what is driving this new awareness for technology
- How current technology can be utilized more effectively
- The future of tech in the Independent Living category



This presentation - When speaking about Aging in Place, Universal Design, Inclusive Design, Living in Place, Accessible/Adaptable Living, and Independent Living, the fundament goal of this booming design sector is to extend independent living for as long as possible. Independence is the KEY! With the incredible growth and momentum of TECHNOLOGY in our homes it is only natural to pair these two knowledge pools together to highlight the incredible benefits our aging population can receive by embracing tech in their homes and lives. Watching our parents in their 70's Snapchat with their grandkids, texting emoji's, seeing them using an app for hearing aids and show us their favorite YouTube channels, shows us just how much they already rely on technology. It's eye opening to understand the enormous opportunities for tech to aid their lives. This technology benefits Universal Design. Some generations adamantly say they don't want technology but as we'll see they are actually already using a fair amount, but it's not just for them, it's for us in 20 years! When we are in our 70's we will expect and demand flawless integrated technology.

Paula Kennedy, CMKBD, CAPS, CLIPP, CACC, an Interior Designer of 20 years, Paula Kennedy's firm *Timeless Kitchen Design* is a second career post-Corporate America. A love of kitchen and bath design offered her the opportunity to combine left-brain technical details and with the ability to play with right-brain space and color. Paula is an NKBA Certified Master Kitchen & Bath Designer (CMKBD), a Certified Architectural Color Consultant (CACC), and has received her CLIPP Certified Living in

Architectural Color Consultant (CACC), and has received her CLIPP Certified Living in Place designation through the Living in Place Institute. This award-winning designer, who was honored with the NKBA Lifetime Ambassador achievement in 2017, has been published locally and nationally, and gives back to the design community by speaking, teaching, mentoring and writing, most recently embracing the topics of creativity, innovation, tech, inclusive design and color.

Paula Kennedy, CMKBD, CAPS, CLIPP, CACC Timeless Kitchen Design & Ignite Creativity 425.466.4483, paulakennedyckd@hotmail.com

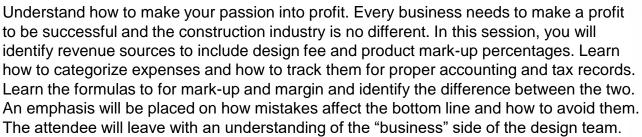


### WORKSHOP #2 0.1 CEU

# What Is Net Profit and How Do I Make It?

- Define the basic accounting formula
- Define the area of revenue and expenses
- Identify revenue sources to include design time and product sales
- Describe the difference between Cost of Goods Sold and Admin. expenses
- Define the difference between mark-up and margin
- Learn how mistakes affect the bottom line.





Roseann Freitas, Better Business Bureau Northwest & Pacific Marketplace Manager Hawaii, has 14 years of experience as operations / business manager in the design industry. Roseann has a Bachelor of Science degree in Business Administration with a concentration in accounting from Mount Olive College in North Carolina.

Roseann previously oversaw the business/operations side of Archipelago Hawaii. Her responsibilities included accounting functions, HR duties, and project purchasing coordination. In addition to the financial side, Roseann has a strong marketing background. She coordinated the client/media packets, press releases, advertising, client events, social media, and media requests.

Roseann's current role as Marketplace Manager involves communications and public relations for the business sector in Hawaii, with the majority of BBB businesses in the construction industry.

Roseann is a presenter for the National Kitchen and Bath Association (NKBA) and her presentation is "What Is Net Profit and How Do I Make It".

Rosann Freitas, V-P Archipelago Hawaii **Kailua, Hi – Aloha Chapter** 808.263.8891, rosann@archelagohawaii.com





### WORKSHOP #3 0.1 CEU

# **Universal Design for Independent Living (The Role of Color)**

- Explore creating a home that works for all generations, with an emphasis on the role of color, sheen, and lighting for aging eyes.
- Tips for incorporating independent living strategies into designs.

**This presentation** will explore tips for creating a home that works for all generations, with particular emphasis on the role of color, sheen and lighting on aging eyes. Finally, we will discuss tips for incorporating independent living strategies into your designs, as well as in to conversations with your clients.

### **Learning Objectives**

Understand characteristics of the Baby Boomer generation, and how their numbers and interests shape demand for independent living strategies.

Consider tactics for renovating and designing homes that are accessible, usable and safer for all generations, but especially to those who are elderly.

Explore the role of color, sheen and light on aging eyes and determine optimum selections for comfort, clarity and functionality.

Discuss tips for incorporating independent living strategies into your designs, as well as how to manage "aging in place" conversations with your clients.

### Kahley Moran, Designer Account Executive, Seattle and Alaska

Kahley supports the local Architect and Interior Design community with necessary color tools and resources, along with Specification support on residential design projects. She has held multiple positions previously as a Management Trainee, Assistant Manager, Training Assistant Manager, Color Consultant, and Color Program Supervisor. In her third year at Sherwin Williams she was relocated to Seattle, Washington where she is appreciative of the warm welcome received by the Design Community. She looks forward to meeting all of you and continuing to grow both personally and professionally.

Kahley Moran
Design Account Executive at Sherwin-Williams
206.707.2697, Kahley.c.moran@Sherwin.com



### WORKSHOP #4 0.1 CEU

### Linear Drain Systems: Design, Installation & Application

- Understand how to specify & design a "Barrier Free Bathroom" using Linear Drain systems.
- Identify traditional & modern types of waterproofing technology within an indoor wet area/bathroom.
- Understand floor pitch & ADA requirements within the indoor wet area/bathroom and how it applies to linear drain systems.
- Recognize outdoor Architectural trench drain design and applications.

### This presentation

Linear Drain Systems in the kitchen & bath industry have become an important element in the overall design of the bathroom, wet room, or outdoor application. While the concept of creating drainage for "Barrier Free Bathrooms" is sometimes a challenge to those designing and building in the field, this course will express the options, benefits, and solutions that linear drain systems provide and also how they apply to ADA codes for accessibility. A fundamental review of the different types of linear drains will be covered, along with a comparison of the traditional waterproofing systems and modern waterproofing technology that are integral in understanding the installations of linear drain systems

### Heidi Behrens-Benedict, ASID

Graduated Washington State University (a FIDER school); Bachelor of Arts / Interior Design. Professional member of ASID; passed the NCIDQ; juried the national test; college design instructor; ran for US Congress (trying to save the world); published in the NY Times. Senior designer with wide-ranging experience. Representative projects include: Sea-Tac Airport, City of Seattle, University of Washington, Harborview Medical Center, Arboretum Visitor's Center, assorted financial institutions, corporate space planning, historic restoration, adaptive reuse. For soul growth: smoking my own wild salmon on the back deck; making pickles in the fall, looking across the valley at the neighboring hill town while restoring our family's 1760 Italian villa with frescos and barrel-vaulted wine cellar.

### Heidi Behrens-Benedict, ASID

LMI Architectural Resources, Pacific Northwest A&D Account Manager

206.299.2850, heidi@lmiar.com



### **REGISTRATION FORM** NKBA Olympic West-Sound Chapter WEEKEND RETREAT Friday/May 10<sup>th</sup> - Saturday/May 11<sup>th</sup>, 2019

### **Click HERE to Register Online**

> Complete this form if you choose to mail/email registration.			
Name:	Members	ship#	\$
Name:	Members	ship#	\$
Company:		TOTA	\L \$
Email	Pł	none:	
<b>REGISTRATION FEES*:</b>	<b>MEMBERS</b>	NON-MEMBERS	Student/Guest**
Registration: *REGISTRATION FEE IN	\$125.00 NCLUDES: FOUR WO	·	\$50.00 REE MEALS!
Registration Option: We encourage the complete weekend experience  Can't do it all, here's an option: Individual workshops \$50/ea when purchased separately.  Meals will be included, if selected workshop(s) is adjacent to a mealtime.  Circle workshop(s) to attend: #1, #2, #3, #4			
LODGING: Must be booked directly, <b>866.609.8700</b> , ask for NKBA group #15821 rates.  After 04/25/19, rooms and rates based on availability. (e.g. estimated \$135-159 DBL occupancy)  Suquamish Clearwater Casino Resort, 15347 Suquamish Way NE, Suquamish, WA 98392			
Payment: <u>Check</u> or <u>Credit Card</u> Payable To : NKBA Olympic West-Sound Chapter Nancy Finneson, DeMane Design • PO Box 1763, Gig Harbor, WA 98335 Phone(253)973.8442 nancy@demanedesign.com			
One Time Credit Card Payment Authorization (non-refundable)			
Payable to the NKBA Olympic-West Sound Chapter in the amount of \$			
Cardholder Information:			
First Name:	Last Name:_		
Address:	City: _		
State: Zip:	Email:		
Credit Card Information: A	ccount Type:   VISA	□ MasterCard □	AMEX
Credit Card #:		CVV#: Exp	o Date:/
I agree to pay above total amount according to card issuer agreement.			
Signature:		Date:	



### **WEEKEND RETREAT 2019**

MAY 10th - MAY 11th

**OUR FABULOUS SPONSORS** 








KELLER SUPPLY
KITCHEN BATH
S H O W C A S E





### Suquamish Clearwater Casino Resort RESORT MAP



NOTE: The "RESORT building" and the "CHICO Room" is located south of the resorts casino building.







### **NKBA** Weekend Event

Suquamish Clearwater Casino Resort 15347 Suquamish Way NE, Suquamish WA, 98392 Building: Resort Building Room Name: Chico Room

#### DIRECTIONS

Open 24 hours a day, Suquamish Clearwater Casino Resort is located on the breathtaking Kitsap Peninsula. Named after Chief Kitsap of the Suquamish Tribe, the county boasts over 250 miles of saltwater shoreline and many vibrant communities. Best of all, it's easy to get here – a scenic drive from Tacoma, or via the Washington State Ferry system.

### FROM THE SEATTLE/BAINBRIDGE ISLAND FERRY

Follow Highway 305 North towards Poulsbo approximately six miles. The Clearwater Casino Resort is located just across the Agate Pass Bridge on the left.

#### FROM THE EDMONDS/KINGSTON FERRY

Take Highway 104 to Poulsbo. Turn left on Highway 305 and continue south through Poulsbo toward Bainbridge Island. The Clearwater Casino Resort is located just before the Agate Pass Bridge on the right.

#### FROM TACOMA - DRIVE

Take Highway 16 West to Highway 3 North towards Poulsbo. Exit at the Highway 305 Bainbridge Island exit. The Clearwater Casino Resort is located just before the Agate Pass Bridge on the right.

### **COURTESY SHUTTLES** - Our shuttles pick-up/drop-off for all Weekend Bainbridge Island Ferries, and all Weekday arrivals after 9am

### **CLICK HERE TO CHECK OUR SHUTTLE SCHEDULE**

Our courtesy shuttle is not equipped for wheelchair access. You can contact Kitsap Access Transport Service at 206-205-5000 to arrange for service. Courtesy Shuttle is for players – we ask that you show a Players Club Card to ride. Don't have a Club card? A card may be acquired at the Casino upon arrival – it's FREE to join and you get rewards just for signing up!